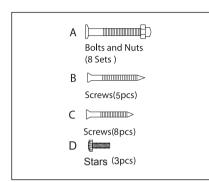
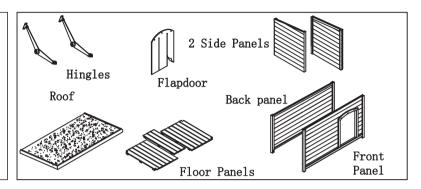
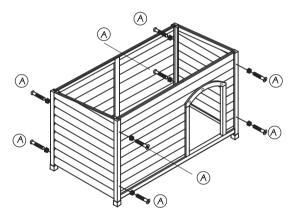
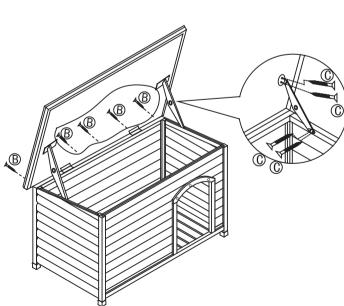
DOG HOUSE ASSEMBLY INSTRUCTION



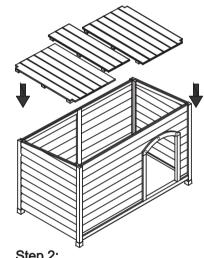




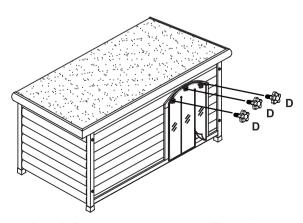
Step 1: Secure Side Panels with bolts and nuts.



Step 3: Secure Roof onto the body



Step 2: Drop in froors



Step 4: Attach flap door on the door. (Finish)